922E EXCAVATOR

Tier 4 Final / Stage IV

SPECIFICATIONS

Operating weight	22,800 kg (50,265 lb)

Operating weight includes coolant, lubricants, full fuel tank, cab, standard shoes, boom, arm, bucket and operator 75 kg (165 lb).

Bucket capacity	0.9-1.2 m ³ (1.18 -1.57 yd ³)
-----------------	--

ENGINE

Description

Cummins EPA Tier 4 final / EU Stage IV, 6-cylinder straight Variable-Geometry Turbocharger (VGT), high pressure common rail, electronically controlled direct injection. Air cleaner: Cummins direct flow air filter. Cooling system: Air-to-air intercooler

0,			
Emission rating	EPA Tier 4 final /		
	EU Stage IV		
Engine manufacturer	Cummins		
Engine model	QSB 6.7		
Aspiration	Variable-Geometry Turbocharger (VGT)		
Charged air cooling	Aftercooler		
Cooling fan drive	Viscous clutch		
Displacement	6.7 L (1.8 gal)		
	6,700 cm ³ (409 in ³)		
Rated speed	2,100 rpm		
Engine output - net (SAE J1349 / ISO 9249)	119 kW (160 hp)		
Engine output - gross (SAE J1995 / ISO 14396)	129 kW (173 hp)		
Maximum torque	800 N·m (590 lbf·ft) @1,500 rpm		
Bore × Stroke	107 × 124 mm (4.2" x 4.9")		

UNDERCARRIAGE

Track shoe each side	49
Link pitch	190 mm (7.5")
Shoe width, triple grouser	600/700/800/900 mm (24"/28"/32"/35")
Bottom rollers each side	9
Top rollers each side	2

SWING SYSTEM

Description

Planetary gear reduction driven by high torque axial piston motor, with oil disk brake. Swing parking brake resets within five seconds after swing pilot controls return to neutral.

Swing speed	11.4 rpm
Swing torque	78,200 N·m (57,677 lbf·ft)

HYDRAULIC SYSTEM	
Main pump	
Туре	Two variable displacement piston pumps
Maximum flow	2 × 224 L/min (2 x 79.3 gal/min)
Pilot pump	
Туре	Gear pump
Maximum flow	19 L/min (5 gal/min)
Relief valve setting	
Implement	34.3/37.3 MPa (4,975 / 5,410 psi)
Travel circuit	34.3 MPa (4,975 psi)
Slew circuit	25.5 MPa (3,698 psi)
Pilot circuit	3.9 MPa (566 psi)
Hydraulic cylinders	
Boom Cylinder – Bore × Stroke	Φ120 × 1,335 mm (Φ4.7" × 4'5")
Stick Cylinder – Bore × Stroke	Φ135 ×1,490 mm (Φ5.3" × 4'11")
Bucket Cylinder – Bore × Stroke	Φ115 × 1,120 mm (Φ4.5" × 3'8")

ELECTRIC SYSTEMSystem Voltage24 VBatteries2 x 12 VAlternator24 V - 70 AStart motor24 V - 7.8 kW
(24 V - 10.5 hp)

LIUGONG

SERVICE CAPACITIES	
Fuel tank	420 L (111 gal)
Engine oil	25 L (6.6 gal)
Final drive (each)	5.5 L (1.5 gal)
Swing drive	3.4 L (0.9 gal)
Cooling system	25 L (6.6 gal)
Hydraulic reservoir	210 L (55.5 gal)
Hydraulic system total	330 L (87.2 gal)
DEF tank	35 L (9.2 gal)

SOUND PERFORMANCE	
Interior Sound Power Level (ISO 6396)	69 dB(A)
Exterior Sound Power Level (ISO 6395)	100 dB(A)

DRIVE AND BRAKES

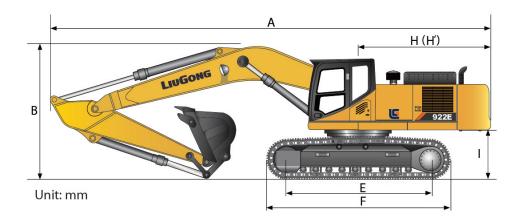
Description

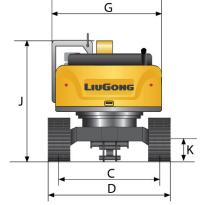
 2-speed axial piston motors with oil disk brakes. Steering controlled by two hand levers with pedals.

 Max. travel speed
 High: 5.6 km/h (3.5 mph) Low: 3.3 km/h (2.1 mph)

 Gradeability
 35°/70%

 Max. drawbar pull
 220 kN (49,458 lbf)





BOOM DIMENSIONS	
Boom	5,710 mm (18' 9")
Length	5,915 mm (19' 5")
Height	1,550 mm (5' 1")
Width	621 mm (2')
Weight	1,895 kg (4,178 lb)
Culinder piping and pip in	aludad

Cylinder, piping and pin included.

DOOIII	cynnuer	pin	excluded.	

ARM DIMENSIONS				
Arm	2,915 mm (9' 7")	2,700 mm (8' 10")		
Length	3,895 mm (12' 9")	3,685 mm (12' 1")		
Height	790 mm (2' 7")	810 mm (2' 9")		
Width	466 mm (1' 6")	466 mm (1' 6")		
Weight	1,110 kg (2,447 lb)	1,073 kg (2,366 lb)		
Outlinder links and sin instuded				

Cylinder, linkage and pin included.

BUCKET SELECTION GUIDE

DIMENSIONS

Arm Options

A Shipping Length

C Track Gauge

700 mm Shoes

800 mm Shoes

900 mm Shoes

H Tail Swing Radius

J Overall Height of Cab

K Min. Ground Clearance

L Track Shoe Width

F Track Length

E Length to Center of Rollers

G Overall Width of Upper Structure

I Counterweight Ground Clearance

B Shipping Height – Top of Boom

D Undercarriage Width - with 600 mm Shoes

Boom

					5.7 m (18' 9") boom	
Bucket type	Capacity	Cutting width	Weight	Teeth pcs	2.9 m (9' 7") arm	2.7 m (8' 10") arm
Heavy duty	0.9 m ³ (1.18 yd ³)	1,083 mm (3' 7")	786 kg (1,733 lb)	5	В	В
General purpose	0.95 m ³ (1.24 yd ³)	1,268 mm (4' 2")	769 kg (1,695 lb)	5	В	В
Heavy duty	1 m ³ (1.31 yd ³)	1,113 mm (3' 8")	887 kg (1,956 lb)	5	В	В
Wide and shallow bucket	1 m ³ (1.31 yd ³)	1,227 mm (4')	850 kg (1,874 lb)	5	А	А
Super heavy duty	1 m ³ (1.31 yd ³)	1,280 mm (4' 2")	905 kg (1,995 lb)	5	С	С
Heavy duty	1.1 m ³ (1.44 yd ³)	1,330 mm (4' 4")	852 kg (1,878 lb)	6	В	В
Heavy duty	1.2 m ³ (1.57 yd ³)	1,420 mm (4' 8")	915 kg (2,017 lb)	6	А	А

5,710 mm (18' 9")

9,570 mm (31' 5")

3,140 mm (10' 4") 2,390 mm (7'10")

2,990 mm (9' 10")

3,090 mm (10' 2")

3,190 mm (10' 6")

3,290 mm (10' 10")

3,650 mm (12')

4,440 mm (14' 7")

2,760 mm (9' 1")

2,780 mm (9' 1")

1,070 mm (3' 6")

3,040 mm (10')

440 mm (1' 5")

600 mm (24")

2,700 mm (8' 10")

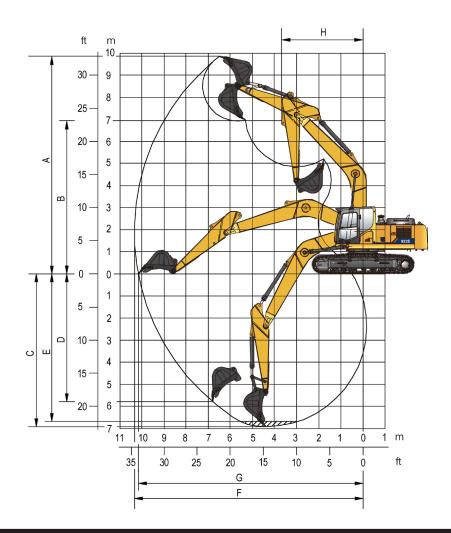
2,915 mm (9' 7")

The recommendations are given as a guide only, based on typical operation conditions. Bucket capacity based on ISO 7451, heaped material with a 1:1 angle of repose.

Maximum material density: A 1,200 - 1,300 kg/m³ (2,023 - 2,191 lb/yd³): Coal, Caliche, Shale B 1,400 - 1,600 kg/m³ (2,360 - 2,697 lb/yd³): Wet earth and clay, limestone, sandstone C 1,700 - 1,800 kg/m³ (2,865-3,034 lb/yd³): Granite, wet sand, well blasted rock D 1,900 kg/m³ (3,203 lb/yd³): Wet mud, Iron ore

NA. Not applicable

MACHINE WEIGH	ITS AND GROUND PRESSUR	E				
	Operating weight	Ground pressure	Overall width	Operating weight	Ground pressure	Overall width
Shoe width		, 2.9 m (9' 7") arm, 1.0 kg (8,818 lb) counter			, 2.7 m (8' 10") arm, 1.) kg (8,818 lb) counte	1 m³ (1.44 yd³) bucket, rweight
600 mm (24")	22,800 kg (50,265 lb)	46.9 kPa (6.8 psi)	2,990 mm (9'10")	22,800 kg (50,265 lb)	46.9 kPa (6.8 psi)	2,990 mm (9'10")
700 mm (28")	23,080 kg (50,883 lb)	40.7 kPa (5.9 psi)	3,090 mm (10'2")	23,080 kg (50,883 lb)	40.7 kPa (5.9 psi)	3,090 mm (10'2")
800 mm (32")	23,370 kg (51,522 lb)	36 kPa (5.2 psi)	3,190 mm (10'6")	23,370 kg (51,522 lb)	36 kPa (5.2 psi)	3,190 mm (10'6")
900 mm (35")	23,650 kg (52,139 lb)	32.4 kPa (4.7 psi)	3,290 mm (10'10")	23,650 kg (52,139 lb)	32.4 kPa (4.7 psi)	3,290 mm (10'10")



Boom		5,710 mr	n (18' 9")
Arm Options		2,915 mm (9' 7")	2,700 mm (8' 10")
A. Max. cutting height		9,945 mm (32' 8")	9,970 mm (32' 9")
B. Max. dumping height		7,170 mm (23' 6")	7,200 mm (23' 7")
C. Max. digging depth		6,562 mm (21' 6")	6,380 mm (20' 11")
D. Max. vertical wall digging depth		5,080 mm (16' 8")	5,040 mm (16' 6")
E. Max. digging depth, 2.44 m (8') level		6,390 mm (21')	
F. Max. digging reach		9,870 mm (32' 5")	9,735 mm (31' 11")
G. Max. digging reach on ground		9,685 mm (31' 9")	9,550 mm (31' 4")
H. Min. front swing radius		3,090 mm (10' 2")	3,120 mm (10' 3")
Bucket Digging Force (ISO)	Normal	140 kN (31,473 lbf)	140 kN (31,473 lbf)
Bucket Digging Force (ISO)	Power Boost	152 kN (34,171 lbf)	152 kN (34,171 lbf)
Arm Diaging Force (ISO)	Normal	97 kN (21,806 lbf)	102 kN (22,931 lbf)
Arm Digging Force (ISO)	Power Boost	105 kN (23,605 lbf)	110.5 kN (24,841 lbf)
Bucket Capacity		1.0 m ³ (1.31 yd ³)	1.1 m ³ (1.44 yd ³)
Bucket Tip Radius		1,450 mm (4' 9")	1,450 mm (4' 9")

standing on a firm, uniform supporting surface.



Rating over - front (Cf) Rating over - side (Cs)

- 1. Do not attempt to lift or hold any load that is greater than these rated values at their specified load radius and height. Weight of all accessories must be deducted from the above lifting capacities.
- 2. The rated loads are in compliance with ISO 10567 Hydraulic Excavator Lift Capacity Rating Standard. They do not exceed 87% of hydraulic lifting capacity or 75% tipping load.
- 3. Ratings at bucket lift hook.

- 4. Lifting capacities are based on machine standing on level, firm and uniform ground.
- *Indicates the load is limited by hydraulic 5. capacity rather than tipping capacity.
- 6. Operator should be fully acquainted with the Operator's and Maintenance Instructions before operating this machine and rules for the safe operation of equipment should be adhered to at all times.

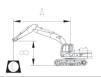
LIFTING CAPACITY (METRIC)

922E with 600 mm shoes, 2,915 mm arm

- Reach from swing center Bucket hook height A: B:
- Lifting capacity Rating over front C: Cf:
- Cs: Rating over side

Conditions

Boom length: 5,710 mm Arm length: 2,915 mm Bucket: None Counterweight: 4,000 kg Shoes: 600 mm triple grouser Unit: kg



							A (Uı	nit: m)							
		3	4	ļ	Į	5		6		7		8	M	AX REACH	1
B (m)			I		I										A (m)
7							5,340*	5,340*					5,050*	5,050*	6.6
6							5,420*	5,420*	5,510*	4,650			5,360*	4,460	7.2
5					6,070*	6,070*	5,780*	5,780*	5,650*	4,610			4,670*	3,920	7.8
4			8,140*	8,140*	7,010*	7,010*	6,360*	5,650	5,960*	4,550	5,670*	3,740	5,670*	3,740	8.0
3			10,100*	9,680	8,100*	7,070	7,030*	5,510	6,380*	4,460	5,710	3,700	5,510	3,560	8.2
2			11,880*	9,220	9,180*	6,820	7,710*	5,340	6,820*	4,360	5,650	3,640	5,150*	3,400	8.4
1			13,090*	8,940	10,060*	6,630	8,310*	5,210	6,760	4,280	5,610	3,580	5,420	3,480	8.2
0	8,210*	8,210*	13,670*	8,810	10,640*	6,500	8,340	5,130	6,690	4,210	5,570	3,540	5,380	3,450	8.2
- 1	11,670*	11,670*	13,770*	8,760	10,890*	6,420	8,270	5,070	6,650	4,170			5,750	3,660	7.8
- 2	15,750*	13,820	13,510*	8,770	10,820*	6,420	8,270	5,050	6,650	4,170			6,170	3,910	7.4
- 3	16,400*	13,970	12,840*	8,850	10,390*	6,460	8,310	5,090					5,150*	4,380	7.0
- 4	14,670*	14,180	11,630*	8,980	9,420*	6,570			-		_	_	7,900*	5,420	5.8

922E with 600 mm shoes, 2,700 mm arm

- A: B: C: Cf: Reach from swing center Bucket hook height
- Lifting capacity Rating over front
- Čs: Rating over side

Conditions

Boom length: 5,710 mm Arm length: 2,700 mm Bucket: None Counterweight: 4,000 kg Shoes: 600 mm triple grouser Unit: kg



							A (Ur	nit: m)							
D (m)		3	4	ŀ	Ę	5		6		7	1	3	M	AX REACH	4
B (m)	Cf	Cs	Cf	Cs	Cf	Cs	Cf	Cs	Cf	Cs	Cf	Cs	Cf	Cs	A (m)
7							5,610*	5,610*					5,110*	5,110*	6.4
6					5,690*	5,690*	5,650*	5,650*	5,630*	4,610			5,630*	4,610	7.0
5					6,340*	6,340*	6,010*	5,760	5,860*	4,590			4,920*	4,050	7.6
4			8,610*	8,610*	7,300*	7,300	6,570*	5,630	6,150*	4,530	4,420*	3,720	4,420*	3,720	8.0
3			10,600*	9,630	8,400*	7,050	7,230*	5,500	6,550*	4,440	5,710	3,690	4,550*	3,550	8.2
2			12,320*	9,220	9,460*	6,820	7,900*	5,360	6,860	4,360	5,650	3,640	5,460	3,510	8.2
1			13,400*	8,980	10,280*	6,650	8,460	5,230	6,760	4,280	5,610	3,590	5400*	3,480	8.2
0			13,850*	8,890	10,800*	6,530	8,360	5,150	6,710	4,230	5,570	3,560	5,570	3,560	8.0
- 1	11,720*	11,720*	13,850*	8,850	10,970	6,480	8,310	5,110	6,670	4,190			5,960	3,790	7.6
- 2	16,370*	14,020	13,470*	8,890	10,850*	6,480	8,310	5,110	6,690	4,210			6,440	4,070	7.2
- 3	16,090*	14,170	12,710*	8,970	10,310*	6,530	8,360	5,150					7,320	4,590	6.6
- 4	14,190*	14190*	11,320*	9,100	9,150*	6,650							7,940*	5,750	5.6

standing on a firm, uniform supporting surface.





Rating over - front (Cf)

Rating over - side (Cs)

LIFTING CAPACITY (METRIC)

922E with 800 mm shoes, 2,915 mm arm

- Reach from swing center Bucket hook height
- A: B:
- Lifting capacity Rating over front Rating over side C: Cf:
- Cs:

- Do not attempt to lift or hold any load that is greater than these rated values at their specified load radius and height. Weight of all accessories must be deducted from the above lifting capacities.
- The rated loads are in compliance with ISO 10567 Hydraulic Excavator Lift Capacity Rating Standard. They do not exceed 87% of hydraulic lifting capacity or 75% tipping load. 2.
- 3. Ratings at bucket lift hook.

- 4. Lifting capacities are based on machine standing on level, firm and uniform ground.
- *Indicates the load is limited by hydraulic 5. capacity rather than tipping capacity.
- 6. Operator should be fully acquainted with the Operator's and Maintenance Instructions before operating this machine and rules for the safe operation of equipment should be adhered to at all times.

Conditions

Boom length: 5,710 mm Arm length: 2,915 mm Bucket: None Counterweight: 4,000 kg Shoes: 800 mm triple grouser Unit: kg



							A (Ur	nit: m)							
		3	4	1	Ę	5		6		7		8	M	AX REACH	1
B (m)					I		IPIL						In		A (m)
7							5,340*	5,340*					5,050*	5,050*	6.6
6							5,420*	5,420*	5,510*	4,820			5,360*	4,460	7.2
5					6,070*	6,070*	5,780*	5,780*	5,650*	4,780			4,670*	3,920	7.8
4			8,140*	8,140*	7,010*	7,010*	6,360*	5,840	5,960*	4,690	5,670*	3,860	5,670*	3,740	8.0
3			10,100*	10,000	8,100*	7,300	7,030*	5,690	6,380*	4,610	5,900	3,820	5,510	3,560	8.2
2			11,880*	9,550	9,180*	7,050	7,710*	5,530	6,820*	4,510	5,840	3,760	5150*	3,400	8.4
1			13,090*	9,270	10,060*	6,860	8,310*	5,400	6,980	4,420	5,800	3,720	5,420	3,480	8.2
0	8,210*	8,210*	13,670*	9,130	10,640*	6,730	8,610	5,300	6,920	4,360	5,760	3,690	5,380	3,450	8.2
- 1	11,670*	11,670*	13,770*	9,070	10,890*	6,670	8,560	5,260	6,880	4,320			5,750	3,660	7.8
- 2	15,750*	14,320	13,510*	9,100	10,820*	6,650	8,550	5,250	6,880	4,320			6,170	3,910	7.4
- 3	16,400*	14,470	12,840*	9,180	10,390*	6,710	8,590	5,280					5,150*	4,380	7.0
- 4	14,670*	14,670*	11,630*	9,310	9,420*	6,800							7,900*	5,420	5.8

922E with 800 mm shoes, 2,700 mm arm

- Reach from swing center Bucket hook height
- Lifting capacity Rating over front
- A: B: C: Cf: Cs:

Rating over side

Conditions

Boom length: 5,710 mm Arm length: 2,700 mm Bucket: None Counterweight: 4,000 kg Shoes: 800 mm triple grouser Unit: kg



							A (Ur	nit: m)							
D (ma)		3	4	ŀ	Ę	5		6		7	1	В	M	AX REACH	н
B (m)	Cf	Cs	Cf	Cs	Cf	Cs	Cf	Cs	Cf	Cs	Cf	Cs	Cf	Cs	A (m)
7							5,610*	5,610*					5,110*	5,110*	6.4
6					5,690*	5,690*	5,650*	5,650*	5,630*	4,780			5,630*	4,610	7.0
5					6,340*	6,340*	6,010*	5,940	5,860*	4,750			4,920*	4,050	7.6
4			8,610*	8,610*	7,300*	7,300*	6,570*	5,820	6,150*	4,690	4420*	3,840	4,420*	3,720	8.0
3			10,600*	9,940	8,400*	7,280	7,230*	5,670	6,550*	4,590	5,900	3,810	4,550*	3,550	8.2
2			12,320*	9,550	9,460*	7,050	7,900*	5,530	6,960*	4,510	5,840	3,760	5,460	3,510	8.2
1			13,400*	9,310	10,280*	6,880	8,470*	5,420	7,000	4,440	5,800	3,730	5,400*	3,480	8.2
0			13,850*	9,210	10,800*	6,780	8,640	5,340	6,940	4,380	5,760	3,700	5,570	3,560	8.0
- 1	11,720*	11,720*	13,850*	9,180	10,980*	6,730	8,600	5,300	6,900	4,360			5,960	3,790	7.6
- 2	16,370*	14,520	13,470*	9,210	10,850*	6,730	8,600	5,300	6,920	4,360			6,440	4,070	7.2
- 3	16,090*	14,650	12,710*	9,280	10,310*	6,780	8480*	5,340					7,320	4,590	6.6
- 4	14,190*	14,190*	11,320*	9,430	9,150*	6,880							7940*	5,750	5.6

standing on a firm, uniform supporting surface.



Rating over - front (Cf) Rating over - side (Cs)

LIFTING CAPACITY (IMPERIAL)

922E with 24" shoes, 9'7" arm

- Reach from swing center A: B:
- Bucket hook height Lifting capacity Rating over front Rating over side
- C: Cf:
- Cs:

- Do not attempt to lift or hold any load that is greater than these rated values at their specified load radius and height. Weight of all accessories must be deducted from the above lifting capacities.
- The rated loads are in compliance with ISO 10567 Hydraulic Excavator Lift Capacity Rating Standard. They do not exceed 87% of hydraulic lifting capacity or 75% tipping load. 2.
- 3. Ratings at bucket lift hook.

- 4. Lifting capacities are based on machine standing on level, firm and uniform ground.
- *Indicates the load is limited by hydraulic 5. capacity rather than tipping capacity.
- Operator should be fully acquainted with the 6. Operator's and Maintenance Instructions before operating this machine and rules for the safe operation of equipment should be adhered to at all times.

Conditions

Boom length: 18'9" Arm length: 9'7" Bucket: None Counterweight: 8,818 lb Shoes: 24" triple grouser Unit: lb



						A (Unit: f	t)						
	Į	5	1	0	1	5	2	0	2	5	M	AX REACH	
B (ft)													A (ft)
20							11,940*	11,940*			12,200*	10,253	23
15					14,790*	14,790*	13,203*	12,389	12,619*	8,944	10,848*	8,412	26
10					19,263*	17,709	15,264*	11,906	13,478*	8,745	12,100	7,828	27
5					23,505*	16,699	17,427*	11,424	13,320	8,516	11,935	7,676	27
0			18,798*	18,798*	25,919*	16,150	17,980	11,084	13,130	8,346	12,433	7,936	26
- 5	19,916*	19,916*	30,857*	29,596	26,375*	16,003	17,821	10,947	13,086	8,306	13,075	8,300	25
- 10	32,222*	32,222*	35,577*	30,006	24,940*	16,141	17,923	11,036			15,685	9,819	22
- 15			28,875*	28,875*	20,487*	16,615					17,678*	14,054	17

922E with 24" shoes, 8'10" arm

- Reach from swing center Bucket hook height
- Lifting capacity
- A: B: C: Cf: Cs:
- Rating over front Rating over side

Conditions Boom length: 18'9" Arm length: 8'10" Bucket: None Counterweight: 8,818 lb Shoes: 24" triple grouser Unit: Ib



						A (Unit: f	it)						
D ((4)	5	;	1	D	1	5	2	0	25	5	MA	X REACH	
B (ft)	Cf	Cs	Cf	Cs	Cf	Cs	Cf	Cs	Cf	Cs	Cf	Cs	A (ft)
20							12,455*	12,455*			11,377*	10,158	23
15					15,535*	15,535*	13,677*	12,323	13,057*	8,893	13,057*	8,884	25
10					20,061*	17,647	15,718*	11,882	13,544	8,730	12,768	8,247	26
5					24,177*	16,739	17,819*	11,446	13,322	8,529	11,649*	7,682	27
0					26,318*	16,276	18,040	11,148	13,161	8,384	12,464	7,971	26
- 5	20,604*	20,604*	31,668*	30,011	26,483*	16,175	17,914	11,040			13,869	8,785	24
- 10			34,902*	30,418	24,713*	16,333	18,046	11,155			16,832	10,498	21
- 15			27,552*	27,552*	19,490*	16,836					17,996*	15,423	16

standing on a firm, uniform supporting surface.



Rating over - front (Cf) Rating over - side (Cs)

LIFTING CAPACITY (IMPERIAL)

922E with 32" shoes, 9'7" arm

- Reach from swing center A: B:
- Bucket hook height Lifting capacity Rating over front Rating over side
- C: Cf:
- Cs:

- Do not attempt to lift or hold any load that is greater than these rated values at their specified load radius and height. Weight of all accessories must be deducted from the above lifting capacities.
- The rated loads are in compliance with ISO 10567 Hydraulic Excavator Lift Capacity Rating Standard. They do not exceed 87% of hydraulic lifting capacity or 75% tipping load. 2.
- 3. Ratings at bucket lift hook.

- 4. Lifting capacities are based on machine standing on level, firm and uniform ground.
- *Indicates the load is limited by hydraulic 5. capacity rather than tipping capacity.
- 6. Operator should be fully acquainted with the Operator's and Maintenance Instructions before operating this machine and rules for the safe operation of equipment should be adhered to at all times.

Boom length: 18'9" Arm length: 9'7" Bucket: None Counterweight: 8,818 lb Shoes: 32" triple grouser Unit: lb

Conditions



		A (Unit: ft)														
	5		1(D	1	5	20	D	25		м	AX REACH				
B (ft)							I						A (ft)			
20							11,940*	11,940*			12,200*	10,253	23			
15					14,790*	14,790*	13,203*	12,793	12,619*	9,252	10,848*	8,412	26			
10					19,263*	18,295	15,264*	12,310	13,478*	9,054	12,100	7,828	27			
5					23,505*	17,288	17,427*	11,829	13,763	8,824	11,935	7,676	27			
0			18,798*	18,798*	25,919*	16,739	18,584	11,490	13,573	8,655	12,433	7,936	26			
- 5	19,916*	19,916*	30,857*	30,665	26,375*	16,589	18,423	11,351	13,531	8,615	13,075	8,300	25			
- 10	32,222*	32,222*	35,577*	31,078	24,940*	16,728	18,527	11,439			15,685	9,819	22			
- 15			28,875*	28875*	20,487*	17,204					17,678*	14,054	17			

922E with 32" shoes, 8'10" arm

- Reach from swing center Bucket hook height
- Lifting capacity
- A: B: C: Cf: Rating over front Rating over side
- Čs:

Conditions Boom length: 18'9" Arm length: 8'10" Bucket: None Counterweight: 8,818 lb Shoes: 32" triple grouser Unit: lb



						A (Unit:	ft)						
D (4)	5	;	1	D	1:	5	2	0	25	5	M	AX REACH	
B (ft)	Cf	Cs	Cf	Cs	Cf	Cs	Cf	Cs	Cf	Cs	Cf	Cs	A (ft)
20							12,455*	12,455*			11,377*	10,158	23
15					15,535*	15,535*	13,677*	12,729	13,057*	9,201	13,057*	8,884	25
10					20,061*	18,234	15,718*	12,286	13,822*	9,038	12,768	8,247	26
5					24,177*	17,325	17,819*	11,851	13,767	8,838	11,649*	7,682	27
0					26,318*	16,862	18,641	11,554	13,606	8,692	12,464	7,971	26
- 5	20,604*	20,604*	31,668*	31,082	26,483*	16,761	18,518	11,446			13,869	8,785	24
- 10			34,902*	31,488	24,713*	16,922	18,295*	11,558			16,832	10,498	21
- 15			27,552*	27,552*	19,490*	17,425					17,996*	15,423	16

STANDARD EQUIPMENT

ENGINE SYSTEM

- Cummins diesel engine, turbocharged, inline 6-cylinder, 4 stroke, water cooled
- Auto-idle speed control
- Air filter with pre-cleaner
- Engine oil filter
- Pre-filter with water separator
- Radiator, oil cooler and intercooler
 IPC (Intelligent Power Control) System
- Engine overheating prevention system

DRIVETRAIN

- Hydraulic motor, one-piece two-gear piston and reducer
- 2-speed travel system with automatic shift

SWING SYSTEM

 High-torque piston swing motor with integral spring set and automatic hydraulic release swing brake

HYDRAULIC SYSTEM

- Main pump: two variable displacement piston pumps, ready for PTO
- Pilot pump: gear
- Cylinders: boom, stick, bucket
- Power boost function
- Boom and arm regeneration circuits
 Pilot oil filter
- Pilot oil filter
- Load holding valvePilot control shut-off lever

- Hose burst safety valves, prevention of boom or arm supply dropped when the lines split (2 mounted on boom cylinders, 1 on arm cylinder)
- 6-working mode selection system: Power, Economy, Fine, Lifting, Breaker, Attachment

DIGGING EQUIPMENT

- 5,710 mm (18' 9") boom
- 2,915 mm (9' 7") arm
- 1 m³ (1.31 yd³) (SAE, heaped) bucket

OPERATOR STATION

- Pressurized and sealed cab with all-around visibility, large roof window with slide sliding sun visor, front window wiper and removable lower window
- Roll-Over Protective System (ROPS)
- Skylight rooftop
- Air conditioner, heater, defroster
- Swing parking brake
- AM/FM radio with MP3 audio jack
- Glass-breaking hammer
- Ashtray, cigarette lighter
- Cup holder
- Floor mat
- Storage box
- Front glass lower guard
- Fire extinguisher
- · Rear view mirrors
- One key for all locks

INSTRUMENTATION

- Color LCD monitor with alarms, filter/fluid change, fuel rate, water temperature, work mode, fault code, working hour, etc.
- Fuel gauge
- Hydraulic oil level gauge

ELECTRICAL

- Alternator 70 A
- Dual batteries 12 V
- Working lights, 1 frame mounted, 2 boom mounted
- Rotating beacon
- Starting, 24 V

UNDERCARRIAGE

- 600 mm (24") track-shoes with triple grousers
- 2 piece track-guards (each side)
- Towing eye on base frame

GUARDS

- Belly guards
- Cover plate under travel frame
- Track shields

OTHER STANDARD EQUIPMENT

- 4,000 kg (8,818 lb) counterweight
- Maintenance tool kit
- Maintenance parts package

OPTIONAL EQUIPMENT

ENGINE SYSTEM

• Electrical fuel refilling pump

HYDRAULIC SYSTEM

- Control pattern change valve
- Hydraulic lines:
- Breaker & shear Slope & rotator
- Grapple
- Grapple Oil drain line
- Oil drain iir
- Quick couplerHydraulic quick coupler
- Averaging value
 Overloading value

LIUGONG

Guangxi LiuGong Machinery Co., Ltd.

No. 1 Liutai Road, Liuzhou, Guangxi, PR China 545007

TOUGH WORLD. TOUGH EQUIPMENT.

E: overseas@liugong.com

Overloading value
Cushion valve

T: +86 772 388 6124 www.liugong.com

Like and follow us:

f][**t**][in

OPERATOR STATION

- Power outlet 24 V to 12 V converter
- 4 LED cab top lights
- Working lights on cab (2 on top-front cab)
- Rear view camera 5.7" monitor
- Air suspension seat
- · Control joysticks with 2 switch & 1 proportional
- Safety net for front window

options varies by regional availability.

- Rain visor
- Travel alarm
- Operation protection guard (included cab front and top guard, bar)
- · Operation protection screen (on cab front, net)
- Operation protection screen (front-lower)

UPPER STRUCTURE

- Upper frame protection (wire)
- Belly guard and 8 mm thickness platform bottom plate
- Bucket cylinder guard

UNDERCARRIAGE

 700 mm (28"), 800 mm (32"), 900 mm (35") track-shoes with triple grousers

LG-SP-922E-T4F-WW-A4-07072017-ENG

3 piece track-guards (each side)

Bucket: 0.9/0.95/1.0/1.1/1.2 m³ (1.18/1.24/1.31/1.44/1.57 yd³)

DIGGING EQUIPMENT • Arm: 2,700 mm (8' 10")

Hydraulic breakerRipper shank

The LiuGong series of logos herein, including but not limited to word marks, device marks, letter of alphabet marks and combination marks, as the registered trademarks of Guangxi LiuGong Group Co.,

Ltd. are used by Guangxi LiuGong Machinery Co., Ltd. with legal permission, and shall not be used without permission. Specifications and designs are subject to change without notice. Illustrations and

pictures may include optional equipment and may not include all standard equipment. Equipment and